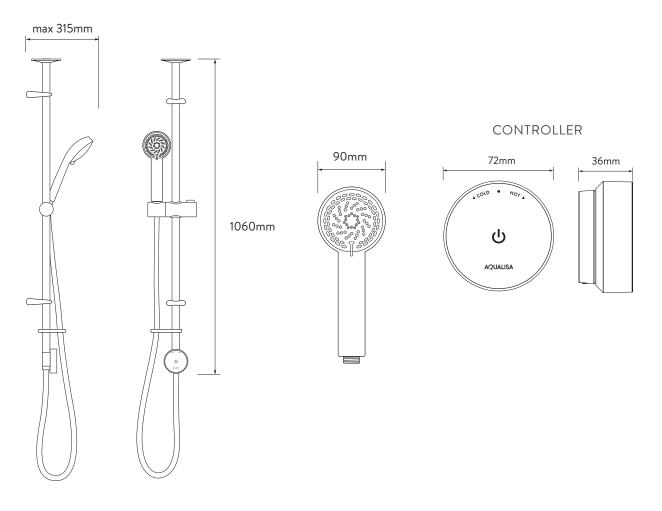
AQUALISA QUARTZ BLUE™ EXPOSED

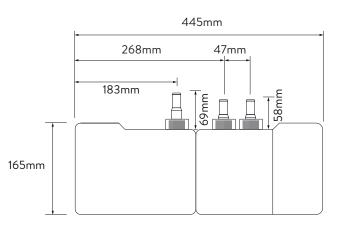


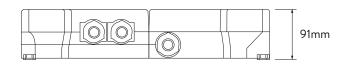
WITH ADJUSTABLE HEAD - GRAVITY PUMPED

DIMENSIONAL DRAWINGS



AQUALISA SMARTVALVETM





The company reserves the right to alter, change or modify the product or product specifications without prior warning. Please refer to the installation guides for technical information.

AQUALISA QUARTZ BLUE™ EXPOSED



WITH ADJUSTABLE HEAD - GRAVITY PUMPEDRAVITY PUMPED

.....

TECHNICAL SPECIFICATIONS

| Minimum pressure requirements | Aqualisa SmartValve [™] must be sited no higher than the base level of the cold water cistern (Gravity Pumped) |
|---|---|
| Maximum pressure requirements | 1bar (Gravity) |
| Aqualisa SmartValve [™] inlet fitting connections | 15mm push fit |
| Valve inlet centres | 48mm |
| Inlet supply positions | Hot right, cold left |
| Aqualisa SmartValve ${}^{\scriptscriptstyle{\rm TM}}$ outlet fitting connection | 15mm push fit |
| Permissible Aqualisa SmartValve [™] siting location | Loft, airing cupboard, under bath |
| Supply temperature | Cold inlet temperature 1°C (minimum) Cold inlet temperature 15°C (maximum) Hot inlet temperature 65°C (maximum) |
| Water system | Gravity |
| Features | One touch start/stop control |
| | LED display indicates when pre-selected temperature has been reached |
| | Wi-Fi & App compatible - control your product with your smart phone and smart home device e.g. Alexa, Google, Google |
| | App functions include start/stop, shower timer, user dashboard, usage tracker and help & support |
| | Aqualisa SmartValve™ |
| | 90mm, 4 spray patterns (adjustable head) including eco-spray pattern |
| Colour | Chrome |
| Guarantee period | 5-year guarantee |
| | 2-year guarantee |
| Approvals | CE Marking |
| | BEAB |